TRACK.PORTOFVIRGINIA.COM

N4TRACKING

ACCESS THE SITE - BROWSERS

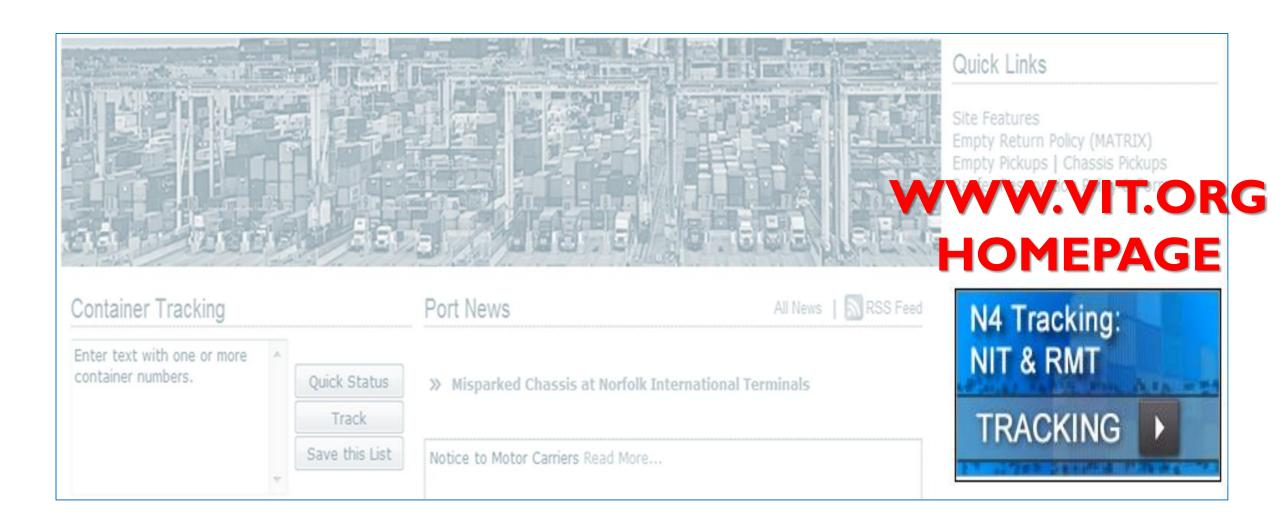






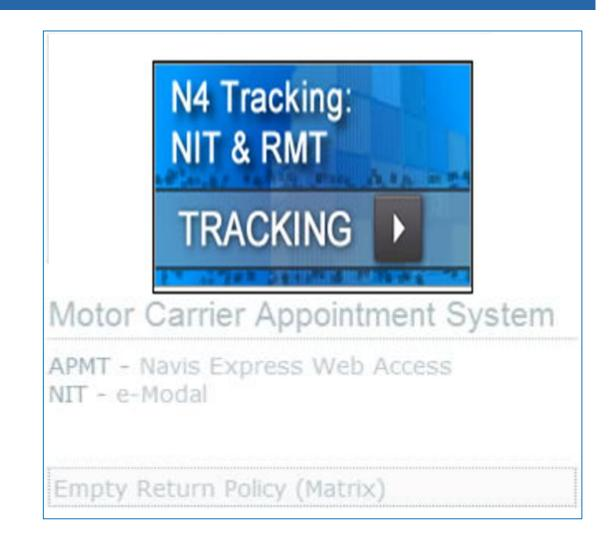


ACCESS THE SITE - LINKS



ACCESS THE SITE - LINKS

TRACKING PAGE RIGHT COLUMN



ACCESS THE SITE - ADDRESS

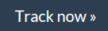


USETHE ADDRESS BAR



N4 Terminal Operating System Public Access Portal

Track your containers at the Port of Virginia facilities running on the N4 Terminal Operating System.



Have Questions?

Check out our support section with instructions on how to submit queries and understanding the results.

Support »

Glossary of Terms

Confused about new terms used by the N4 Terminal Operating System?

Learn more »

www.vit.org website

Use the www.vit.org website for the below items:

To look up container history prior to a facility's N4 golive date or track a containers at facilities on the IKE or Express System | Submitting waybill requests for non-hazardous contianers to Virginia Inland Port in Front Royal, VA. | The Empty Return Policy (Matrix)

Take me there »

TRACKING

Tracking Glossary of Terms Home Reports ▼ Support

Tracking

Container

Chassis Gate Transaction # Booking/EDO

Bill of Lading Trucker SCAC

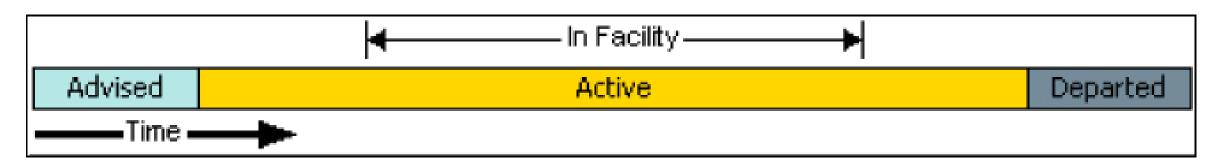
License Plate

TRACKING - VISIT STATE

Visit State	Description
Advised	A unit that is incoming but not certain to arrive at the facility, such as a unit created via an EDI message
Active	The current live use of a unit for a facility. The unit can be located on an inbound carrier, in the yard at the facility or on an outbound carrier
Departed	A unit that departed a facility on an outbound carrier
Retired	A special state that indicates that the unit visit life cycle ended at the facility. For example, when you stuff an empty unit, N4 retires the unit and creates a new full unit. Similarly, if you attach or bundle a unit to another primary unit, N4 retires the attached unit When tracking containers by Unit Visit they will be grouped by Visit State

TRACKING - VISIT STATE

UNIT VISIT STATES

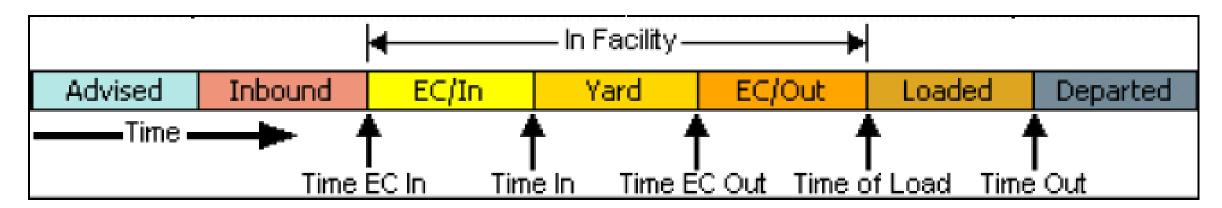


TRACKING - TRANSIT STATE

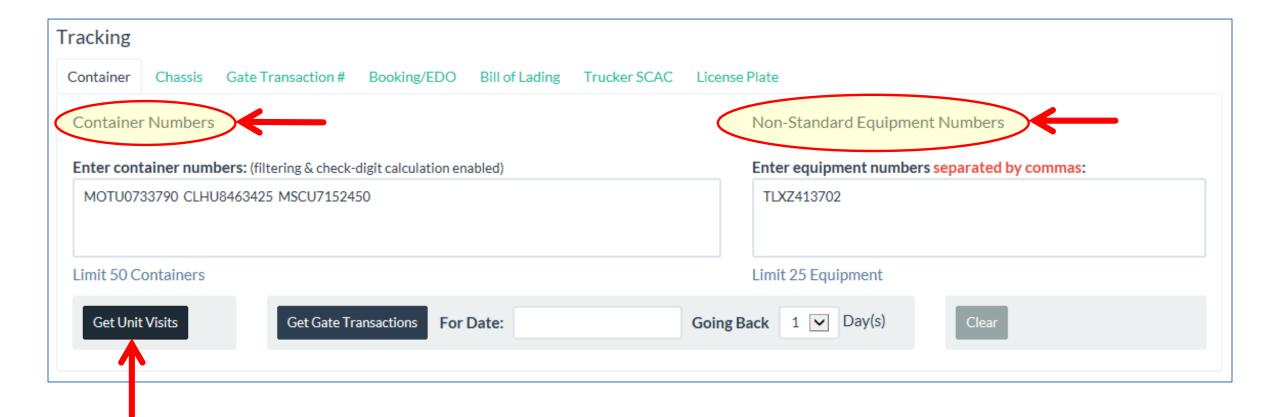
Transit State	Description
Inbound	Incoming and certain to arrive, such as a pre-advised unit or a unit created via a stowplan EDI message
EC/In	Received or discharged, but not yet in a yard position (Vessel or Gate)
Yard	Currently in a yard position. N4 records the Time In for a unit when it enters this state
EC/Out	In progress towards delivery or loading (EC-Equipment Control)
Loaded	Is loaded on an outbound carrier

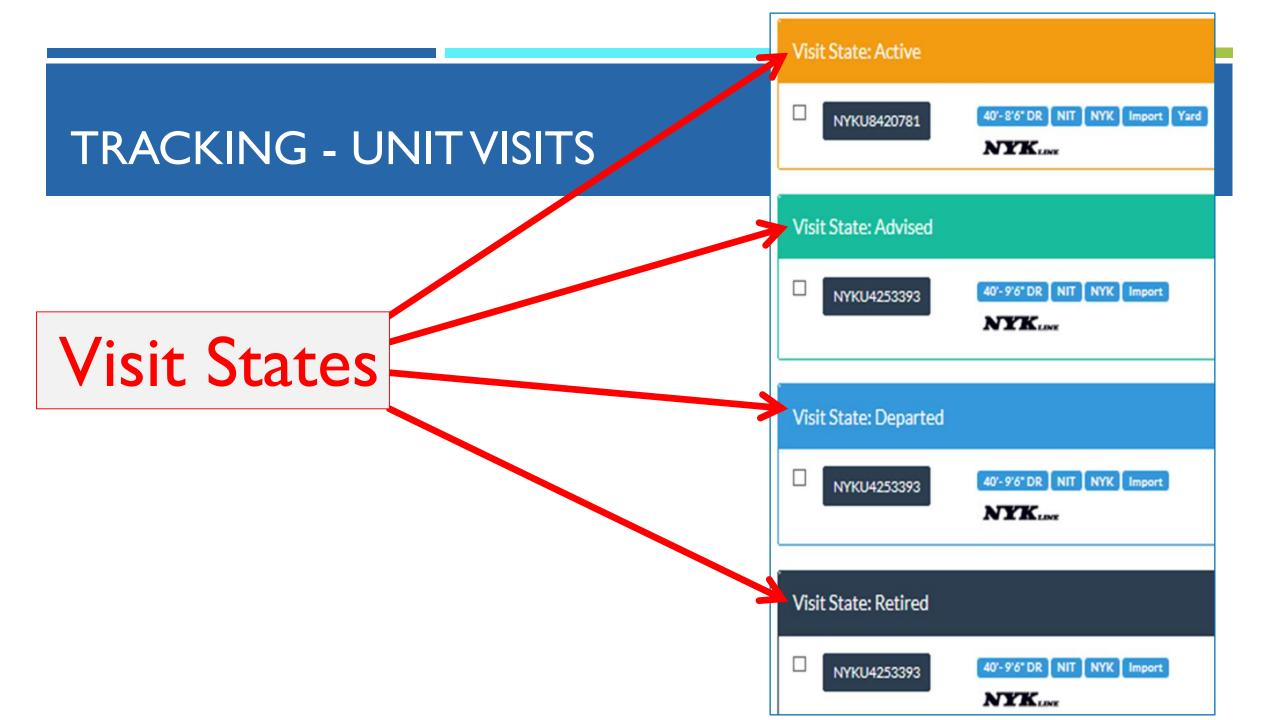
TRACKING - TRANSIT STATE

UNIT TRANSIT STATES

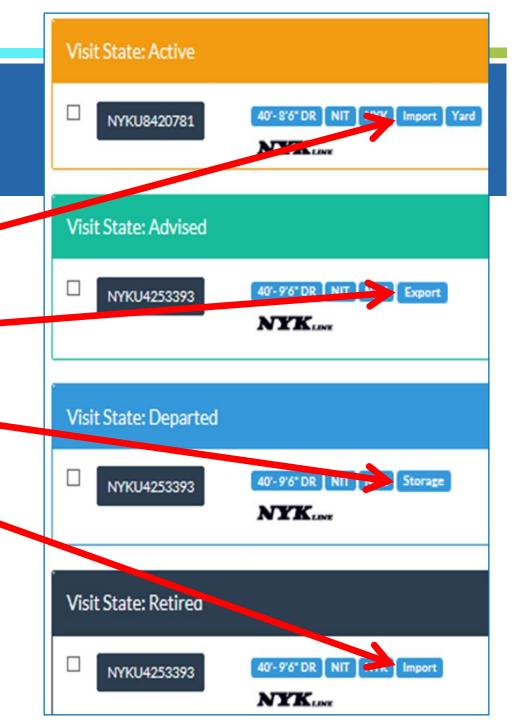


- A unit can be a single piece of equipment or any combination of equipment
 - Container and chassis moving as a single entity
- Units are identified by the primary equipment ID which is usually the container number
- Each unit visit displays as a separate record in the result for Unit Visit tracking

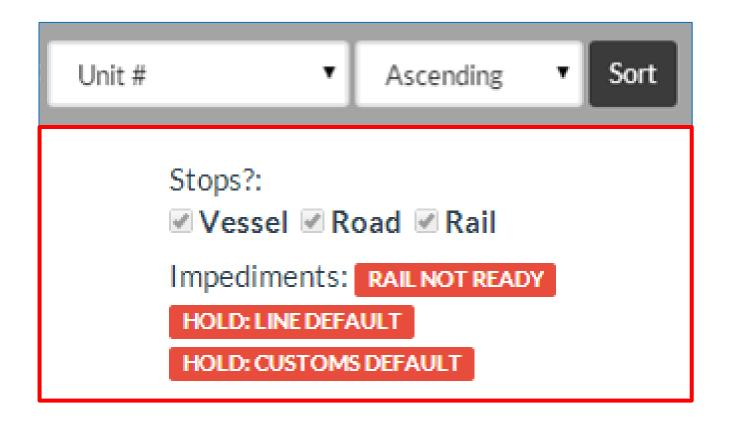




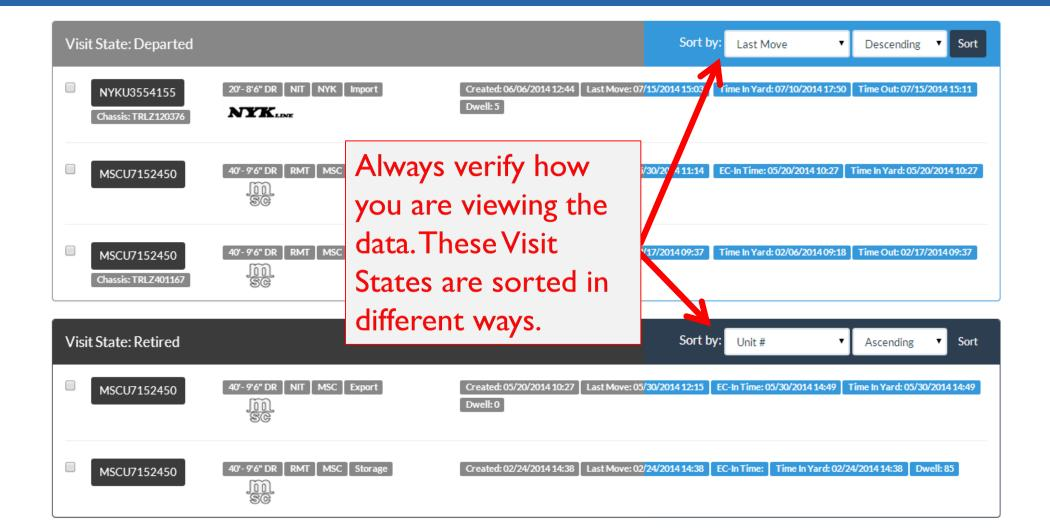
Categories



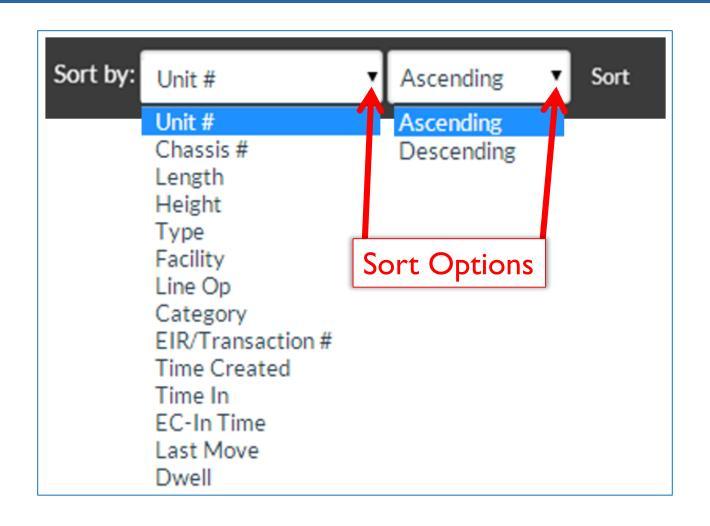
Impediments:
REQUIRED
permissions
and ACTIVE
holds that
prevent any
unit event.

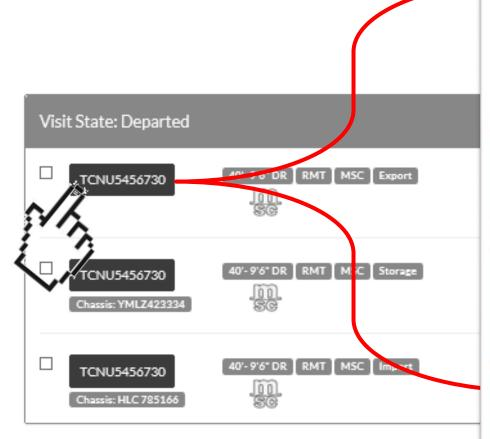


TRACKING - UNIT VISITS: SORTED



TRACKING - UNIT VISITS: SORTED





Unit Details - TCNU5456730, Departed, Created: 05/29/2014 10:25

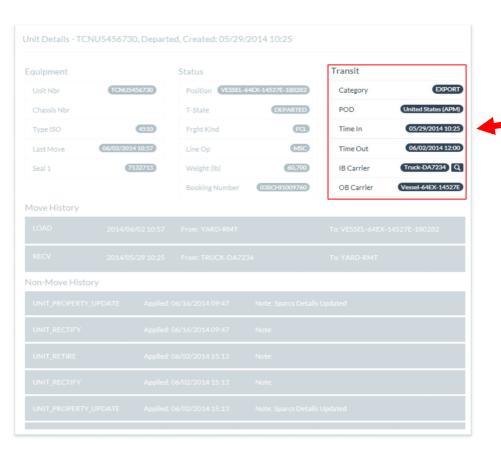
Equipment Transit Status Unit Nbr VESSEL-64EX-14527E-180282 EXPORT TCNU5456730 Category Chassis Nbr DEPARTED POD United States (APM) T-State 4510 FCL 05/29/2014 10:25 Type ISO Frght Kind Time In MSC 06/02/2014 12:00 06/02/2014 10:57 Time Out Last Move Line Op Truck-DA7234 Q 7132713 60,700 Seal 1 Weight (lb) IB Carrier **Booking Number** 038CHI1009760 Vessel-64EX-14527E **OB** Carrier

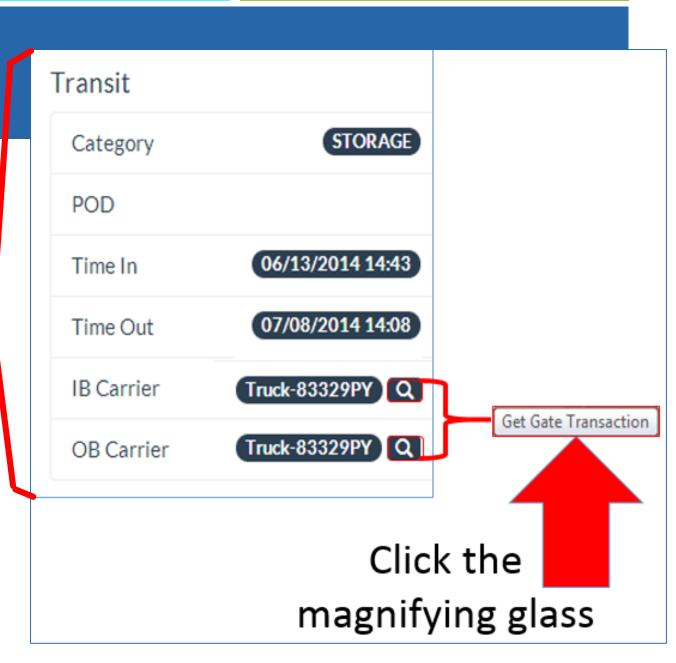
Move History

LOAD	2014/06/02 10:57	From: YARD-RMT	To: VESSEL-64EX-14527E-180282
RECV	2014/05/29 10:25	From: TRUCK-DA7234	To: YARD-RMT

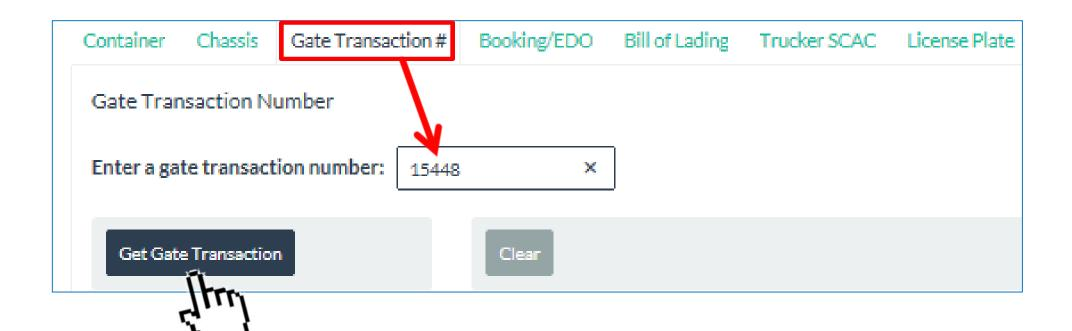
Non-Move History

UNIT_RECTIFY Applied: 06/16/2014 09:47 Note: UNIT_RETIRE Applied: 06/02/2014 15:13 Note: UNIT_RECTIFY Applied: 06/02/2014 15:13 Note:	
UNIT_RECTIFY Applied: 06/02/2014 15:13 Note:	
UNIT_PROPERTY_UPDATE Applied: 06/02/2014 15:13 Note: Sparcs Details Updated	

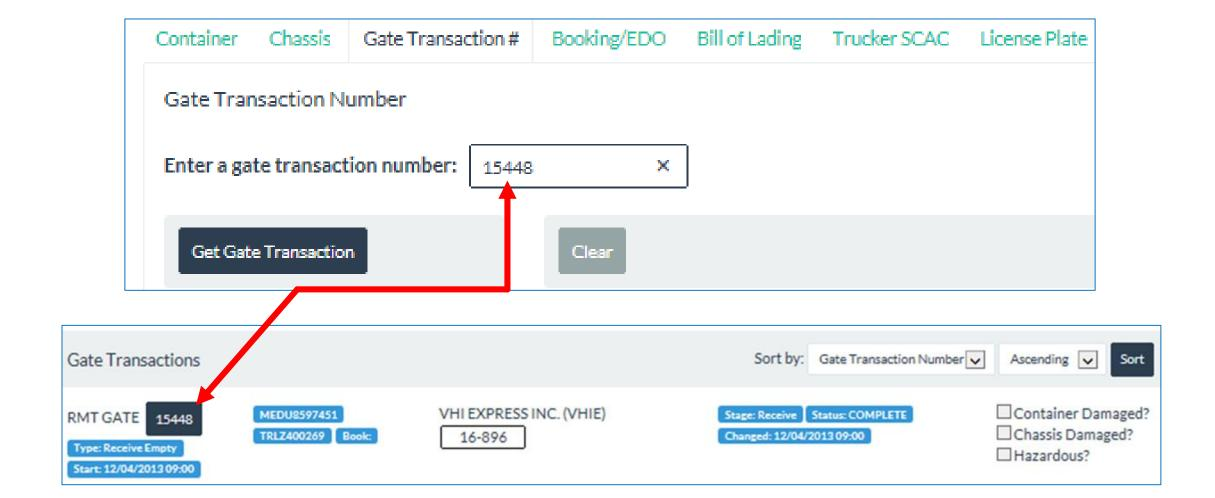




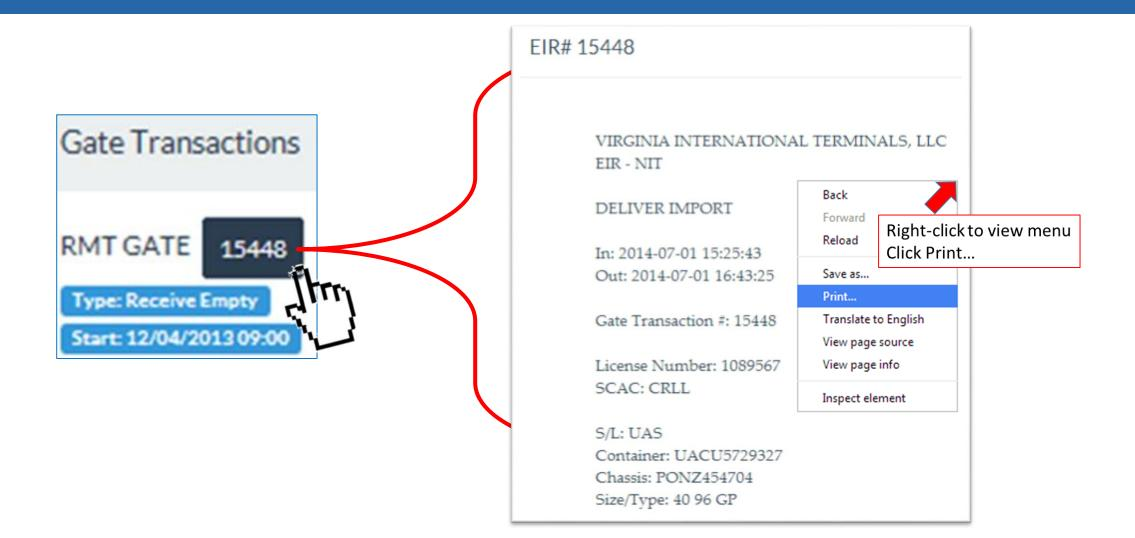
TRACKING - GATE TRANSACTIONS



TRACKING – GATE TRANSACTIONS



TRACKING – GATE TRANSACTIONS

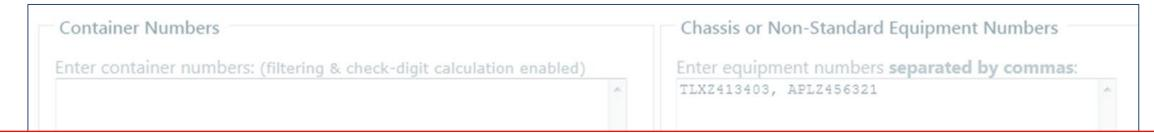


TRACKING – GATE TRANSACTIONS

Drop down menus reveal various sort options.

Gate Transactions			Sort by: Gate Transaction Numb	per V Ascending V Sort
RMT GATE 15520 Type: Receive Export Start: 2013/12/05 10:03	MEDU8597451 TRLZ403625 Book: 038CHI1117595	ROADRUNNER INTERMODAL SERVICES, LLC (RRIS) RR3Z30	Stage: Receive Status: COMPLETE Changed: 2013/12/05 10:03	Container Damaged?Chassis Damaged?Hazardous?
RMT GATE 15500 Type: Deliver Empty Start: 2013/12/04 14:37	MEDU8597451 TRLZ403625 Book: 038CHI1117595	ROADRUNNER INTERMODAL SERVICES, LLC (RRIS) RR3-Z30	Stage: Deliver Status: COMPLETE Changed: 2013/12/04 14:37	Container Damaged? Chassis Damaged? Hazardous?
RMT GATE 15448 Type: Receive Empty Start: 2013/12/04 09:00	MEDU8597451 TRLZ400269 Book:	VHI EXPRESS INC. (VHIE) 16-896	Stage: Receive Status: COMPLETE Changed: 2013/12/04 09:00	Container Damaged?Chassis Damaged?Hazardous?

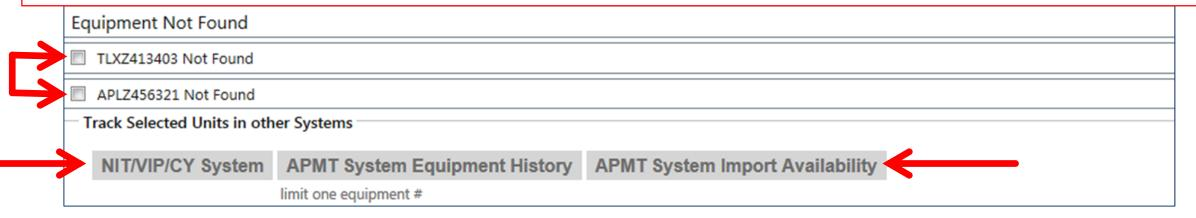
TRACKING – OTHER SYSTEMS



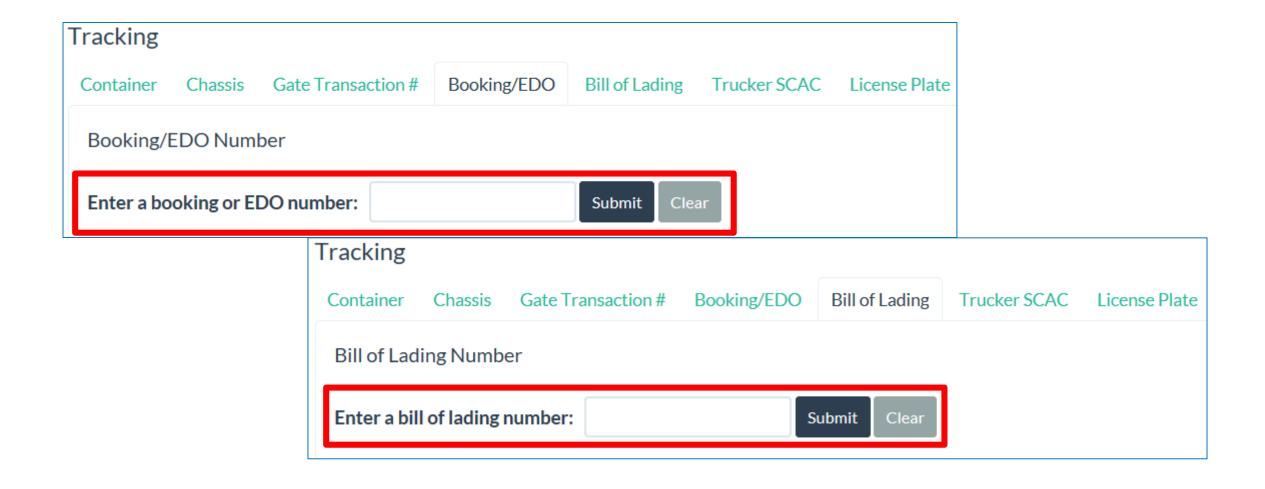
Other VIT Systems can easily be searched for units not found at NIT or RMT.

Place a check in the box next to the unit number(s) and click to

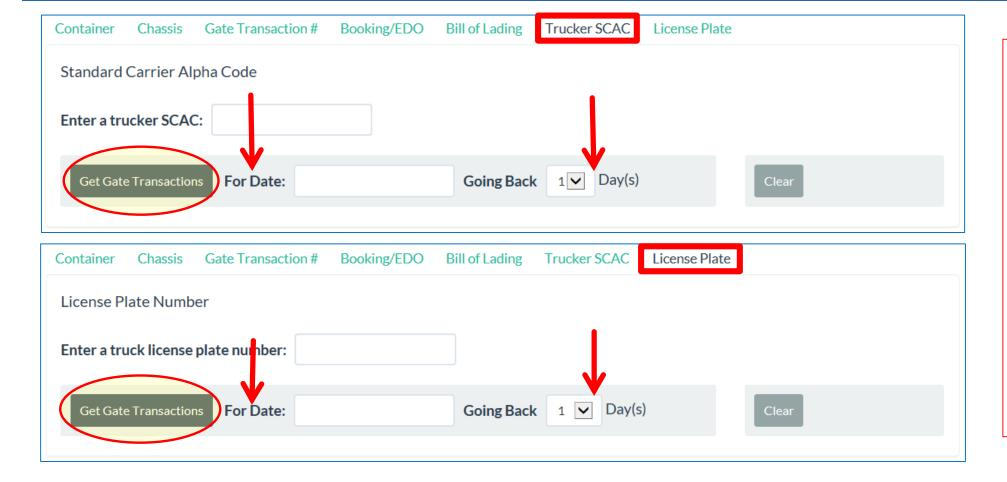
Track Selected Units in other Systems.



TRACKING – BOOKING/EDO OR BILL OF LADING



TRACKING – SCAC OR LICENSE PLATE



Just as with Gate Transactions. a Date range is also required for Trucker SCAC and License Plate Queries.

REPORTS

Home Tracking Reports ▼ Support Glossary of Terms

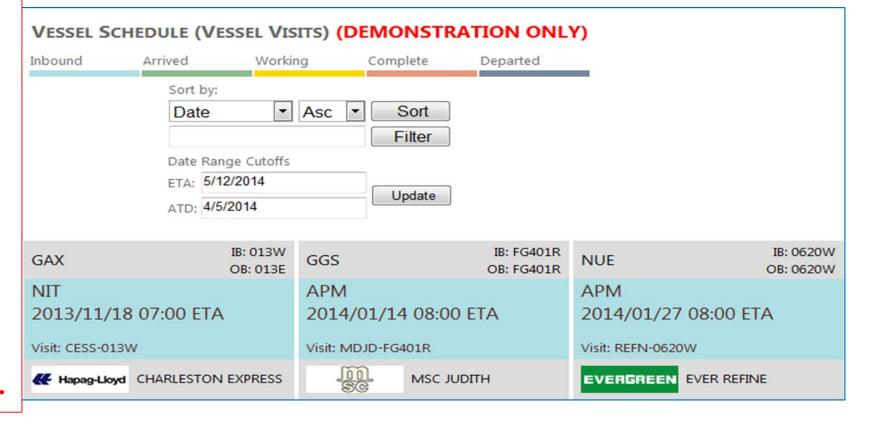
Vessel Schedule

Empties by Line

Line Operators

REPORTS – VESSEL SCHEDULE

This Vessel Schedule will become the master vessel schedule for all facilities, including those not on the N4 system. The first date allowed for Export delivery will also be posted here.



REPORTS – EMPTIES BY LINE



Much like the Empty Pickup page today, Empties By Line shows you where empties are available by Line Operator for facilities using the N4 Terminal Operating System.

REPORTS - LINE OPERATORS



SUPPORT

Home Tracking Reports → Support Glossary of Terms

Customer Support Center

Tracking

How to query

Understanding Results

SUPPORT

CUSTOMER SUPPORT CENTER

TRACKING

How to query

Using the Container and Chassis input boxes
Copy and Paste container numbers

Unit (Visit) vs. Gate Transaction Tracking

Export Booking, EDG and Bill of Lading Tracking Gate Transactions by Company Special Number,

Trucker SCAC or Trucke, License Plate

UNDERSTANDING PESUL

<u>Unit Visit Results, Availability, Impediments, History</u> and Drill Down

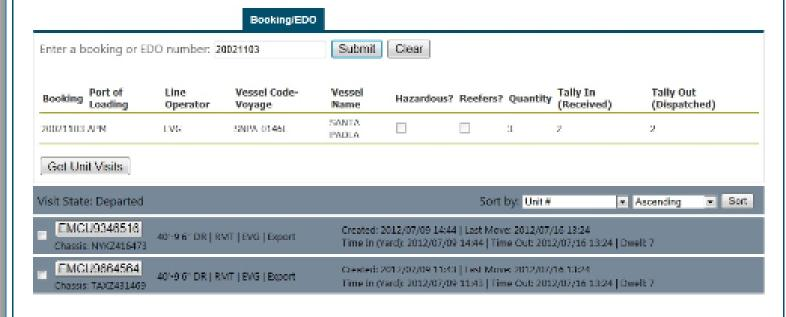
Unit Visit Results: Track in Other Systems
Gate Transaction Results and Equipment

Interchange Receipt (EIR)

EXPORT BOOKING AND EQUIPMENT DELIVERY ORDER (EDO) TRACKING

The Booking/EDO input control allows you to submit an order number to lookup information about an Export Booking or EDO. To understand the difference between these two types of orders in the N4 system, please refer to the Glossary of Terms.

After the system returns results for the Booking or EDO, you have the option to get the Unit Visits assocaited with that particular order. While the order may be in the N4 system, if the containers are dispatched or received at a facility that is not on the N4 system, they may not appear in the result set.



BILL OF LADING TRACKING

The Bill of Lading input control allows you to submit a bill of lading number to lookup information about the bill.

After the system returns results for the bill of lading, you have the option to get the Unit Visits assocaited with that particular bill.

GLOSSARY OF TERMS

Home Tracking Reports → Support Glossary of Terms

You can click "Glossary of Terms" to navigate to a list of N4 terms and definitions used on the website.

EXAMPLE:

EIR: Equipment Interchange Receipt. A receipt that is given to a truck driver for verification of the gate transactions that were performed at the terminal. The EIR number is the same as the Gate Transaction Number. This number is only unique within a specific facility.

VIP RAIL WAYBILL

This page is for creating a RAIL WAYBILL for moving non-hazardous containers to and from Virginia Inland Port at Front Royal. On-line Delivery Orders are no longer required for NIT gate deliveries.



Current Step
User Authorization
Enter Container(s)
Validate Container(s)
Enter Consignee
Process
Done

Inland Port Waybill Step by Step

Welcome to the Online Inland Port Waybil System.

This step-by-step Wizard will walk you through the process of entering information for your containers to generate a waybill for non-hazardous rail moves.

The waybill will be processed using your credentials below:

User: Kiym Ward, Manager, Customer Service

Email: kward@vit.org

Company: Virginia International Terminals (VIT)

Type: Public Sector

Broker Code: XXXX ▼

Start >



Delivery Orders are no longer required for gate moves at NIT.

Delivery Orders are no longer required for gate moves at NIT.

Delivery Orders are no longer required for gate moves at NIT.

N4 Portal	Website Features Comparison	VIT.org
Yes	Container Tracking	Yes
No	Rail Waybill –VIP Rail	Yes
No	Manage your own Container Lists	Yes
No	Create Alerts on Container Events	Yes
No	Chassis Availability Grid	Yes
No	Customized data grids and reports	Yes
Yes	Empty Container Pickup Grids	Yes
Yes	TIR Look up	Yes
Limited	Reports	Yes
No	Terminal Cameras	Yes

EMPTY PICKUP GRIDS

N4 Portal	Facility	VIT.org
Yes	NIT	No
No	APMT	Yes
No	NY,PY,AN	Yes
Yes	RMT	No

CONTAINER HISTORY ACCESS

N4 Portal	Facility	VIT.org
Yes – History activity after 6\20\2014	NIT	Yes – History activity before 6\20\2014
No	NY,PY,AN	Yes
No	APMT	Yes
No	PY, NY, & VIP	Yes
Yes	RMT	No



THE CURRENT CONTAINER TRACKING PAGE WILL STILL BE AVAILABLE FOR NCY, PCY & VIRGINIA INLAND PORT TRACKING AND FOR NIT CONTAINER HISTORY

FOR ADDITIONAL ASSISTANCE PLEASE CONTACT

THE CUSTOMER SERVICE TEAM

POVCUSTOMERSERVICE@VIT.ORG

757-440-7160